

UI REACH

UI REACH Program Overview

All outlined policies and procedures for UI REACH are for the current year, yet are subject to change at any time for program improvement

VISION:

Our vision is to empower young adults to become independent, self-determined individuals whose lives are personally rewarding.

MISSION:

Our mission is to provide an integrated Big 10 university experience which equips young adults with *intellectual*, *learning and developmental disabilities* to achieve greater independence through campus involvement, career development, coursework, and residence hall living. We strive to develop and implement best practices in postsecondary education within our field through collaborative research.

Overview

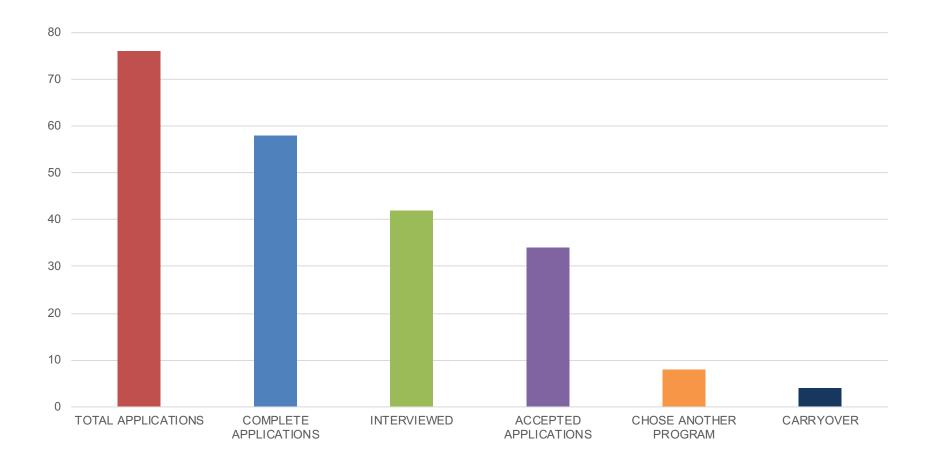
Comprehensive Transition Program

- General Certificate or Career Focused Area
- Non-transferable credits
- Two to Four Year Options

UI REACH Integrates experiences in

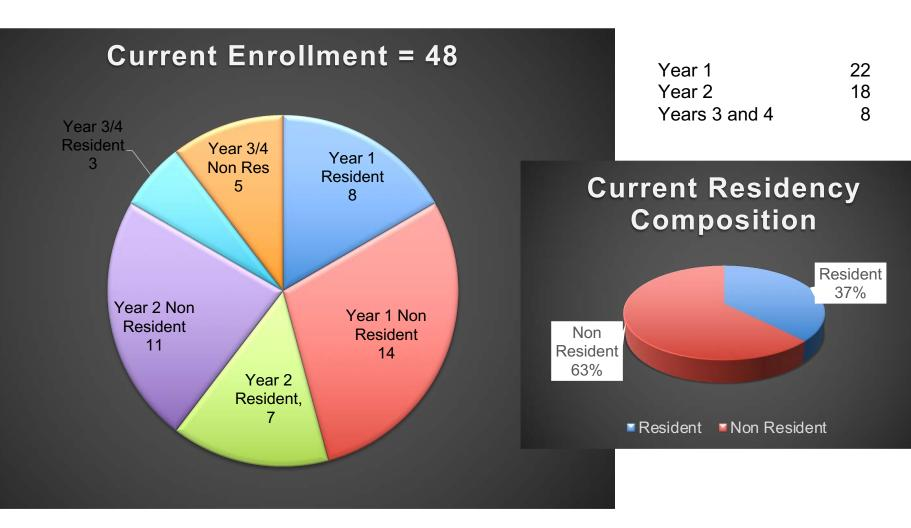
- Academic Enrichment
- Student Life/Independent Living
- Career Development and Transition

Recruitment Results



COLLEGE OF EDUCATION

What does current enrollment look like?



COLLEGE OF EDUCATION



What does current enrollment look like?

By Gender 10 Females/12 Males Year 1 Year 2 6 Females/12 Males Year 3/4 2 Females/6 Males Total 18 Females/30 Males



	By Sta
lowa	18
Illinois	10
Minnesota	5
Michigan	2
California	1
Colorado	1
Delaware	1
Indiana	1
Kansas	1
Kentucky	1
Ohio	1
Pennsylvania	1
Maryland	1
Missouri	1
New Jersey	1
Ontario	1
Washington	1

State 18



COLLEGE OF EDUCATION

Leaders, Scholars, Innovators,

Staffing

Professional Staff 15 Full-time 5 Part Time

New Student Support Coordinator UI Student Staff 2 Administrative Support 14 Peer Mentors 4 Resident Assistants 33 Practicum Students (non-paid)



UI REACH

Academics

UI REACH Core Curriculum

- Focus on Academic Skill-Building and Lifelong Learning
- Independent Living, Advocacy, and Social Skill-Building
- Academic Electives, Community Learning Groups
- UI REACH Instructors and Standards Based Grading
- Reverse Integration Practicum Students, Mentor Support

Integrated Course Opportunities (Audit or Credit)



COLLEGE OF EDUCATION





UI REACH

Career & Transition

Intensive Career Instruction

Year 1: Career Exploration and Internship Preparation

- Realistic Career Goals
- Workplace readiness skills
- Mock interviews
- Field Trips

Year 2: Internships and Job Search Strategies

- Work experience (6-12 hours per week)
- Paid and Unpaid, educational internships
- Hard skills primarily taught by employers







UI REACH

Student Life

Campus Life

- 500+ Student Organizations

- Weekly Activity Calendar
- Wellness Education

Residence Hall Life

- Integrated Living
- Codes of Conduct
- Navigating Campus





COLLEGE OF EDUCATION

3rd and 4th Year Options

Apartment Style with a Focus On Independent Living

- No curfew
- No UI REACH RAs
- Increased traditional class load

Continued Academic and Internship Experiences

Planning for Enhanced Credentials

Student Centered Advising

For Students

- Checking In
- Problem Solving
- Role Playing
- Goal Setting

For Families

- Personal Point of Contacts
- Provides Updates

COLLEGE OF EDUCATION



UI REACH

Transition Planning

Transition Meetings

- Student Led with Circle of Support
- Prepare for independent living post-UI REACH

Convocation

Post Program Collaboration

- Consultative services
- "Always a part of the UI REACH family"

EXTEND

 Reconnect events where incoming, current and alumni students and families are invited





Leaders. Scholars. Innovators.

COLLEGE OF EDUCATION



UI REACH

Outcome Data





192 Graduates as of May 2019

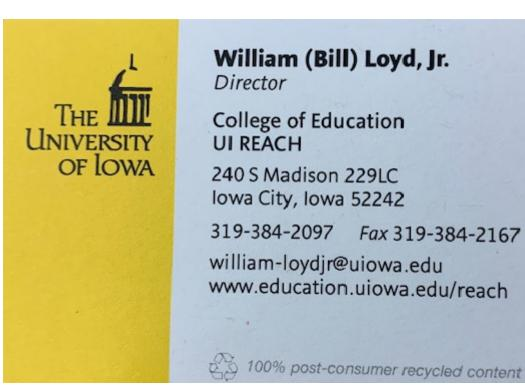
OUTCOMES		
Completed only 2 years	63%	
Working	80%	
Earning more than \$10/hour	69%	
Job satisfaction - Parents	90%	
Job satisfaction - Parents	87%	

Parents note the largest gains in the area of independence and the largest areas of ongoing support needs as social engagement.

COLLEGE OF EDUCATION

How You Can Help

- Tell someone about UI REACH
- · Volunteer
- Assist with developing internship sites
- Employ a person with disabilities



Social Media Engagement and Outreach

1,390 PAGE FOLLOWERS WE'VE GAINED ABOUT 1 NEW FOLLOWER EVERY 2 DAYS	FB Followers 76% Women 23% 25-34 17% 45-54 17%
FOLLOWER SIZE: 541 WE'VE GAINED ABOUT 1 NEW FOLLOWER EVERY 14 DAYS.	Twitter Followers Women 66% Men 34% 18.6K Impressions Feb '19
FOLLOWER SIZE: 622	Instagram Followers Women 72% Men 28% Iowa City 38% 18-34 68%

COLLEGE OF EDUCATION