

Parking & Transportation - Hawkeye Parking Ramp & Other Impacts to P&T Operations

Debby Zumbach

Associate Vice President and Director, Parking and Transportation/Business Services • Finance & University Services

Fun Facts about Parking and Transportation

A Look Inside Parking

PARKING BY THE NUMBERS

17,314

Total parking spaces managed

2,414,824

FY22 hourly transactions

976

Motorist assists including jump starts and gas in FY22

21,094

Parking permits for faculty, staff, and students 5,265

Bicycle parking spaces

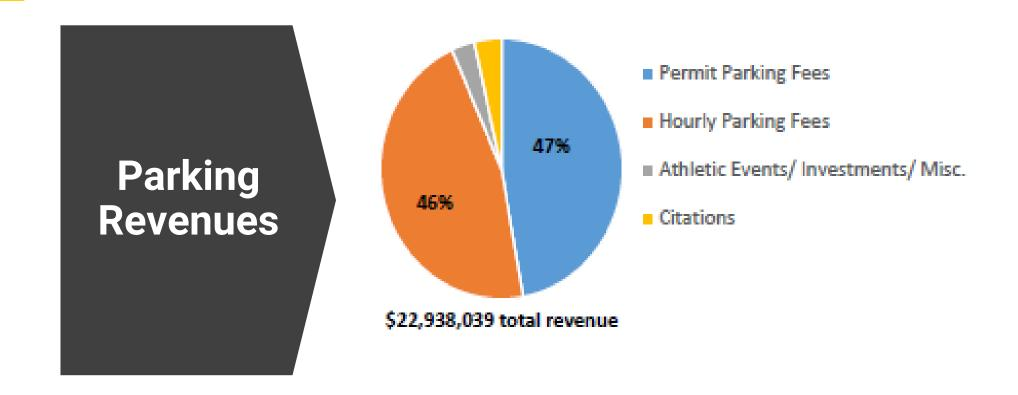
47%

Reduction in number of citations issued annually since 2002

16%

Number of free citation issued in FY 22 as educational warnings





Commuter Programs

THE PROGRAMS

- Employee Vanpool
- Student U-PASS
- Employee U-PASS
- Employee Carpool
- UI RideShareNetwork
- Bicycle
- 380 Express

COMMUTING BY THE NUMBERS

63.7 395

Longest one-way van pool commute Vanpool members

1,408 5,189,855*

Bicycles parked at peak weekday time

on campus

vanpool, U-PASS programs and 380 Express

2,686 7.7%

U-Passes for employees and students

11th in the Nation

Transit rides per/capita FY13

Walk to work in Iowa City

Annual commute miles reduced by

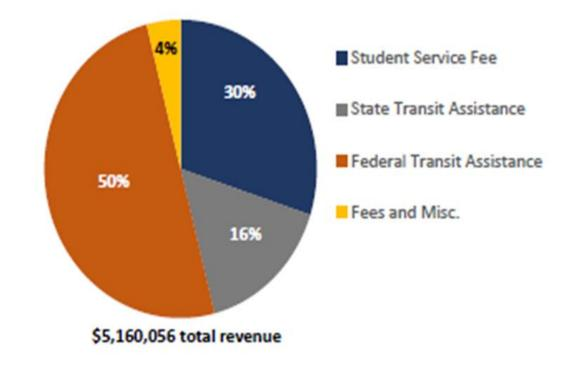
(per 2020 American Commuting Survey

5-year Estimates)



CAMBUS

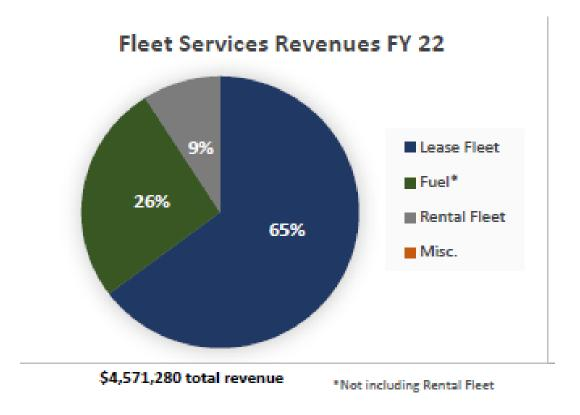
- >2,354,624 rides provided
- ≥2,251 student labor hours
- ➤55,698 Bionic Bus Rides
- >\$550,000 Cost of a new bus





Fleet Services

- ≥558 vehicles in inventory
- ➤ 4,624,037 miles driven
- ▶144,121 gallons of E85 gas used





Hawkeye Parking Ramp

June 2023 - Spring 2025

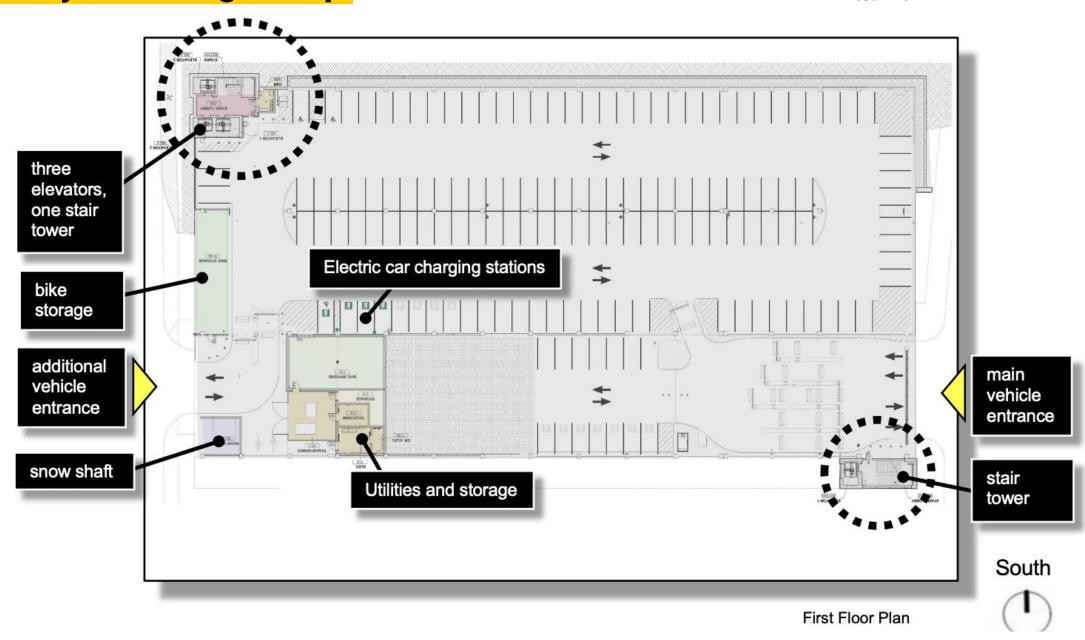












Other Projects

- Invested \$3.5M in three different temporary surface parking to add 430 spaces on the West Campus to reduce impact of the Hawkeye Parking Ramp
- Permission to proceed with a second new ramp on the West Campus.
- Released first-ever real-time parking availability dashboard to assist with patient and public parking during 10-year facilities master plan.
- ▶ Completed elevator and public space upgrades in Hospital Parking Ramp 3.
- ▶ Upgrading airflow circulation equipment in Hospital Parking Ramp 2.
- Adding EV stations across campus and in patient ramps.
- ▶ Updated GPS equipment on all CAMBUS vehicles so departure predictions and app use is more reliable for riders.



Goals for Rate Increase



Finances

120% debt service ratio of required for bonds

Future capital improvements

Cost increases

Proximity/premium

Surface A Lot Premium Hawkeye Lot Location

Past and future

Student rate lowered by 50% in 2017

Patient ramp, employee use – HR1demolition



Permit Type	Actual	Proposed	Percent	Proposed
	FY 2024	Change	Change	FY 2025
ANNUAL RATE BASIS				
Faculty / Staff / Student				
Physicians Permit ¹	\$2,640.00	\$180.00	6.8%	\$2,820.00
Ramp Reserved ¹	\$1,320.00	\$60.00	4.5%	\$1,380.00
Ramp Night ¹	\$744.00	\$0.00	0.0%	\$744.00
Surface Reserved A ¹	\$744.00	\$60.00	8.1%	\$804.00
lowa City Bus Pass with parking ⁶	\$336.00	-\$336.00	-100.0%	\$0.00
Coralville Bus Pass with parking ⁶	\$336.00	\$0.00	0.0%	\$336.00
Surface Night ¹	\$372.00	\$0.00	0.0%	\$372.00
Surface Reserved B ¹	\$588.00	\$12.00	2.0%	\$600.00
Commuter ¹ A	\$324.00	\$12.00	3.7%	\$336.00
NEW Commuter ¹ B - (SSB, Oakdale,				
Hawkeye)	\$240.00	\$0.00	0.0%	\$240.00
Night and Weekend	\$204.00	\$36.00	17.6%	\$240.00
lowa City Bus Pass without parking ⁶	\$180.00	-\$180.00	-100.0%	\$0.00
Coralville Bus Pass without parking ⁶	\$180.00	\$0.00	0.0%	\$180.00
Motorcycle	\$168.00	\$12.00	7.1%	\$180.00

\$2.30

Total average increase/mo nth

0.55%

increase per year compared to 2015





Business Services | Parking and Transportation

Questions?

https://transportation.uiowa.edu/